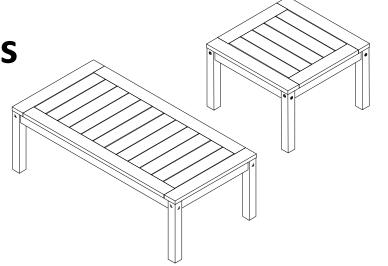
Adirondack Collection

Deep Seating Tables

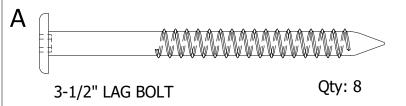
Assembly Guide

IMPORTANT!

<u>DO NOT fully tighten the bolts</u> until all bolts are started. Once all bolts are inserted, go back & tighten all the bolts.



HARDWARE INCLUDED

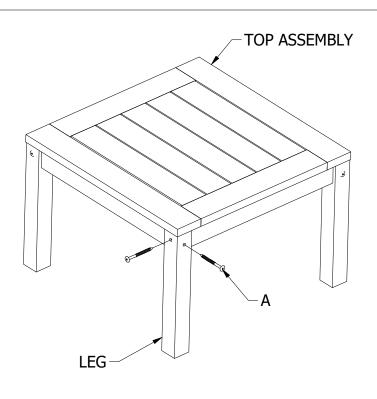


TOOLS INCLUDED



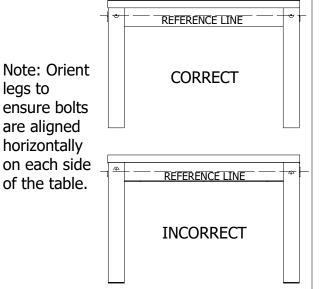
CUSTOMER SUPPLIED TOOLS

Cordless screwdriver/drill



1) Attach leg to table top using (2) A bolts. Drilling a 3/16" pilot hole first will assist in driving the bolts.

Repeat for remaining (3) legs.





AD-DSST1/AD-DSCT1 11.18.20